Phonics - Writing Activities

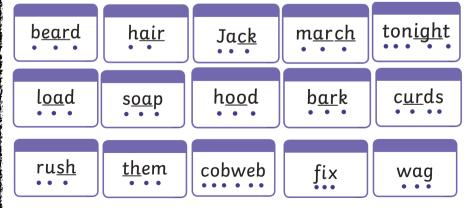
When writing words children need to segment, 'chop up' the sounds to then be able to spell it.

Segmenting Activities -

- Eye spy using objects in a room, pages in books, a variety of toys e.g. "I spy a b-i-n".
- Using picture cards / objects clap each sound in words.
- Use a puppet or teddy bear to 'sound talk' actions (like Simon Says or eye spy).

Bingo - (Example Phase 3 words below)

- Get some paper for however many players you may have.
- Draw lines on the paper to split into six boxes.
- Players to choose any six of these words below for their bingo board.
- The Bingo caller to segment (chop-up) the words and children to blend (say the word using the sounds they heard). Players to cross the word off if they have it on their paper.
- · Whoever crosses off all their words first, wins!



General Writing Ideas

- At school, we have been learning to write instructions. Can you write some of your own instructions for how to e.g. get dressed, play a game, or even bake something? Don't forget to use your bossy verbs e.g. Stir, cut, pour, and connectives e.g. First, next, after that.
- Verbally give instructions to a family member e.g. directions or tell them how to do something.
- Draw a picture of your friends and family can you describe them using adjectives?
- Make cards for your friends and family with messages inside.
- Write shopping lists.
- Plan to build a junk model (based on their interests) can they draw and label things that they need.
- Write about a book they have read, describe their favourite character, can they write a different idea for what could happen at the end of the story?
- Practice spelling tricky words.
- Make a quiz that they can write down simple answers e.g. What animal is puss in boots? cat.
- Create their own story using pictures, can they talk about it?

Tricky Word Word-search and Boggle Cards (page 2)

Word-search - Can you find all the tricky words?
Boggle Cards - How many words can you make out of the letters?

Extension - Can you write sentences with the words from your Wordsearch and Boggle Cards? Don't forget capital letters, finger spaces and full stops. Challenge - Can you add adjectives in your sentences?

Note: It does not matter if your child does not spell each word correctly; the most important thing is that they are sounding the words out and writing the sounds they can hear.

Phase 4 Tricky Words

m

said come there
have little what
like one when
some were out



Speaking and Listening - Can you follow these instructions?

- -Ask your adult to read each instruction one at a time.
- -Can you listen carefully and follow the instructions?

Challenge: Can your now give your adult instructions?



Instruction sheet

- 1. Draw a line above the blue helicopter.
- 2. Draw a triangle around the yellow helicopter.
- 3. Draw a circle under the blue car.
- 4. Draw a square around the red car.
- 5. Draw a circle around the yellow bus.
- 6. Draw a line under the red bus.
- 7. Draw a circle under the red helicopter.
- 8. Draw a circle above the blue bus.
- 9. Draw a triangle on the yellow car.
- 10. Write your name under the blue helicopter.



Tricky Words Cards and Letter Card Activities (To cut out)

- Splat: lay the cards out face up, ask your child to 'splat' a word/ sound that you call out (can swap over too so child calls out.)
- Beat the timer: lay the cards in a pile, set a 30s timer on your phone, how many words/sounds can they read? Can they beat a quicker time?
- Hide and seek: Hide the flashcards around the house, can your child find them all? Can they recognise them as they find them?
- Beat 'Mum/Dad' (usually beat the teacher) turn over the card in the pile, first person to read the words / say sounds gets that card. Whoever has the most at the end wins.
- Create your own words using the letter sound cards they can be real or nonsense.
- Create your own letter cards drawing pictures of something with that sound in. e.g. oo book
- NOTE children may not know all of these sounds or words.
 Recap the ones they do know and gradually teach 1 or 2 new sounds / tricky words until confident are confident in reading and applying them to spelling.

the no into she

they said have you all like are **SO** her do my some come were we me

oh their little there people when Mr one looked what Mrs out could called asked

S

 $\boldsymbol{\sigma}$


a ı S 0

Examples of the Sounds in Words ch - <u>ch</u>ip, <u>ch</u>op, mu<u>ch</u> **sh** - ship, fish, posh **th** - think, with, teeth ng - ring, thing, long oo (long) - food, mood, soon oo (short 'u' sound) - book, good ar - cart, part, smart **or** - fork, torn, fort air - chairs, lairs, fair **ure** (pronounced 'your')- pure, cure er - hers, letter, rubber zz - fizz, buzz, fuzzy qu - queen, quid, quad ai - rain, train, nail **ee** - gr<u>ee</u>n, b<u>ee</u>n, gr<u>ee</u>n igh - night, flight, sight oa - goat, float, boat **ur** - turn, burn, churn **ow** - brown, cows, now oi - coin, toil, foil ear - tears, fear, clear oy - toy, boys, annoy ir - girl, dirt ay - play, stay, bay ou - shout, out, couch **ue** (pronounced 'oo') - Sue, glue aw - dawn, lawn, saw ie - tie, flies, cries ea - tea, beat, heat oe - toe, goes, loe ey ('ee')- monkey, alley, chimney wh - when, whirl, who **ph** - phone, dolphin, alphabet i_e - time, like, tired **a_e** - c<u>a</u>k<u>e</u>, pl<u>ate</u>, f<u>a</u>k<u>e</u> ew - chew, flew, grew au - astronaut, Paul, haunt

ph コロ ea コロ ハ ハ eV ay 9 Ø α M ey 06 of o 1 1


Phonics - Reading Guidance



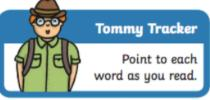


















Reading

Pointers to remember for early readers.

- Encourage reader to point to the words as they are reading.
- Say each letter sound to then blend and read. e.g sh-i-p = ship
- 2 syllable words 'cut in two' blend first half and then second half to read full word. e.g. f-ar-m = farm, y-ar-d yard farmyard!
- Comprehension is also very important when children are reading. They need to understand what they have read. Please question your child about what they have read using the 'reading prompt questions' on the following pages.
- Stay positive and stay patient!

Reading materials

- Children don't have to just read 'story books'.
- Examples of other materials -
 - Letters/postcards
- Maps

- Magazines

Comics

- Online Articles (CBBC)

- Menus

- Cook book recipes
 Information Books
- Food packages
- IMPORTANT keep reading to children, modelling expression, questioning and discussing with them what you are reading.

Comprehension Questions Ideas When reading a fiction book:

- -Read the blurb. What do you think will happen in the story?
- -Can you describe the characters?
- -Pause at a point in the story What do you think will happen next?
- -Can you use expression in your voice when reading speech?
- -Can you use your tone of voice when reading sentences that end in a question mark or exclamation mark?
- -What happened at the beginning/middle/end of the story?
- -Which was your favourite part?
- -Can you act out your favourite part of the story?
- -(If relevant) Can you spot any rhyming words?

When reading a non-fiction book:

- -What is the difference between fiction and non-fiction books?
- -How do you know this book is a non-fiction book?
- -Can you show me the contents page/index page/glossary/headings/ subheadings? Can you explain what each of them are used for?
- -Can you use the contents page to choose a page you'd like to read?
- -Can you find the information about...?
- -What is your favourite fact from the book?
- -Tell me 3 new facts you have learned.
- -Can you use the glossary to find out what this word means?

Key Skills to Practise and Activities

- **-Number of the day** Give your child clues about a number for them to solve. E.g. It has three 10s, it is larger than 33 but smaller than 35. What is the number? Check using the 100 square.
- -One more than and one less than any given number up to 100 Use objects e.g. sweets. If I had one more/less

sweet, how many would I have?

-Greater than and less than -

Design your own greater than and less than crocodiles. Choose two numbers,



feed the crocodile with the largest number.

- -Ask your adult to do as above. Are they correct? How do you know?
- **-Addition and Subtraction -** Use objects or the 100 square to help you. Think about what happens to your number when you add or subtract (Does your number get larger or smaller?)
- -Addition and Subtraction Bingo. Choose six numbers. Bingo caller to say e.g. 6+3. If the answer is on the bingo card, they can cross it off.
- **-Number bonds** Can you practise your number bonds to 10 and/or 20? To help you, use 10/20 objects and split them into two groups in different ways. How many ways can you make 10 and 20?
- -Splat: Create number cards to 10/20. Place them across the floor. One person to say a number and the other to 'splat' the number bond match e.g. If 6 is said, the number splatted must be 4 (number bonds to 10).
- -Recognise 2D and 3D shapes Go on a shape hunt around your house. Can you say how many sides (2D) and faces (3D) it has?
- -Mystery Shape Game: describe a shape. Can the other person guess which shape is being described?
- **-Money** Can you name the coins and notes? Can you order them by value? Create a pretend shop and give items a price. Can you pay for them using the coins you have?

Maths - Activity Ideas

100 square

- -Close your eyes, move your finger around the 100 square and land on a number. Can you count forwards and backwards from that number?
- -Can you count in 10s from any number?
- -Can you colour in your 10, 5 and 2 times tables? Practise them.
- -Beat the parent Say a number. The first person to find the number on the 100 square wins. Challenge; can you write the number down?

1	2	3	4	5	6	7	8	9	10
11	12	13	14	15	16	17	18	19	20
21	22	23	24	25	26	27	28	29	30
31	32	33	34	35	36	37	38	39	40
41	42	43	44	45	46	47	48	49	50
51	52	53	54	55	56	57	58	59	60
61	62	63	64	65	66	67	68	69	70
71	72	73	74	75	76	77	78	79	80
81	82	83	84	85	86	87	88	89	90
91	92	93	94	95	96	97	98	99	100

Useful Websites

Maths

- Topmarks free games
- Youtube Numberblocks
- WhiteRose Maths maths activities

Random

• Little Owls website - Parents Page. Free Printables https://littleowlsresources.com/parents



Phonics and Literacy

- Phonics Play Free Login. Username: march20 Password:
 home -Here, there are lots of online games and resources you can access.
- Twinkl Free Login. Code: TWINKLHELPS.
 - -Twinkl provides free worksheets, word cards and phonics activities. Just search 'letters and sounds'.
 - -Twinkl can also be used for any other subject!
- PhonicsBloom phonics games
- Pobble 365

Health and Wellbeing

- Bodycoach Youtube workout for kids
- Go Noodle
- Cosmic Kids Yoga

Here is our next topic!
You can choose any of these challenges and present them how you wish in your learning log.

Art/DT

- Design an outdoor den, or your perfect park!
- Create a bug hotel using items in your garden.
- Paint a stone as your favourite animal.

Numeracy

- Create shape patterns.
- Count in 2's, 5's and 10's.
- Time your family running the same distance and record the times.
- Measure the tallest and smallest plant that you can find.



Topic

- Draw a picture of HBN school and the buildings surrounding it.
- Write your home address.
- Create a collage of your favourite outdoor activities or equipment from magazines.
- Draw and label a picture of a campsite and the things you would need.



Literacy

- Write 5 ways you can stay safe outdoors. (road safety, keeping safe near water, etc).
- Write about a family holiday or trip you have been on.
- Make a postcard for your favourite place.

Science

- Find a flower and label the different parts of it.
- Find objects that are natural or man-made.
- Can you research and draw the lifecycle of a butterfly.